

Sunday 24th July 2022

<u>Preparing for the week ahead : Corellian 3 Step Process</u> <u>Step 1: Where did markets end last week and why?</u>

Markets came into a relatively buoyant Friday open, perhaps employing a "glass half full" mantra with Nord Stream opening all be it at a reduced level, and a potential agreement with Russia on grain exports (without any confidence Putin will stick to it). Any optimism was wiped out in the afternoon session with equities down, <u>BUT</u> the big story was the drop in US yields and other global yields.



Friday data: PMI data was weak in Australia, Japan and especially

France and Germany. France AND Germany saw manufacturing drop into contraction, not good news. US PMI services fell sharply which was a shock and also falling into contraction. CAD Retail sales coming in at 2.2% mom after 1.6% expected suggests the Canadian consumer is in better shape than most ,and justifying the BoC 100 bps hike.

<u>Global bond yields</u> fell across the 10yr space, UK gilts fell 11bps, Bund yields down 19bps and US down 12bps. All pointing towards risk aversion.

Traders finally realize the risk "off" trade. After a healthy mid week rally in equities traders took their time to digest the disappointing earnings from SNAP and Twitter (after hours Thursday), and the hugely disappointing US PMI, selling in the final session hours with the US Tech 100 off 1.9% and US 500 down 1%. (See page 3 for the US Tech 100 & USA 500 Technical Update).

<u>The USD</u> fell against most on Friday as US yields fell but it is worth noting that most global yields fell too. There was some short covering towards the close and next week is month end so there could be some big swings.

<u>Commodities</u> Oil is volatile and hard to call with tightness still seen in oil markets and capacity issues at refineries keeping fuel costs high. West Texas Intermediate traded near \$96 a barrel in a choppy session on Friday. One major development Friday was Russia and Ukraine reached a deal aimed at releasing millions of tons of grain from Ukraine's Black Sea ports that, if realised, that would help ease strained global grain supplies and take some pressure off food prices that surged to records levels in recent months, Wheat futures fell 6.41% on the day. (see page 5 for Wheat Technical update).

Financial Market	Closing Level Friday 15 <sup>th</sup> July	Closing Level Friday 22 <sup>nd</sup> July	Weekly Change %	Financial Market	Closing Level Friday 15 <sup>th</sup> July	Closing Level Friday 22 <sup>nd</sup> July	Weekly Change %
Asia Stocks:				G10 Currencies:			
China A50	14015	13958	-0.4%	EURUSD	1.0083	1.0212	+1.3%
Japan 225	26976	27695	+2.7%	GBPUSD	1.1867	1.1998	+1.1%
ASX (Australia) 200	6558	6686	+2.0%	EURGBP	0.8496	0.8512	+0.2%
Hong Kong 50	20329	20429	+0.5%	AUDUSD	0.6795	0.6920	+1.8%
Europe Stocks:				USDJPY	138.54	135.99	-1.8%
UK (FTSE) 100	7125	7201	+1.1%	USD Index	107.81	106.42	-1.3%
Germany 40	12850	13171	+2.5%	Commodities:			
Europe 50	3473	3575	+2.9%	GOLD	1709	1728	+1.1%
France 40	6041	6179	+2.3%	Silver	18.81	18.60	-1.1%
US Stocks:				Copper	3.2462	3.3235	+2.4%
USA 500	3867	3964	+2.5%	US Crude Oil	94.45	95.11	+0.7%
USA 30 Wall Street	31256	31860	+1.9%	Other Markets:			
US Tech 100	12019	12427	+3.4%	Bitcoin	21137	23100	+9.3%
USA (Russell) 2000	1746	1809	+3.6%	US 10 Year Yield	2.93%	2.76%	-5.8%

## Bloomberg:

### Russia Strikes Odesa's Port

Condemnation was swift from leaders around the world after Russia fired a cruise missiles into the Ukrainian port of Odesa. How will commodities react on Monday's open?

Just one day after Russia and Ukraine signed an agreement to allow the safe transit of millions of tonnes of grain through the key Black Sea port, it looks to be in tatters.

Ukraine's leader President Zelensky was quoted, "This proves one thing: no matter what Russia says and promises, it will find ways not to implement them".

### Bloomberg:

Bonds have recession priced in.

JPMorgan veteran bond trader Bob Michele predicted there's a 75% chance of US recession.

"Clients are returning to the bond market, especially corporate bonds, because they've renewed confidence in the central banks."

With Fed Funds priced in to finish the year at 3.5%, higher financing costs are already starting to hurt corporates suffering from disappointing earning reports, compounded with weak economic data is "only adding to recession fears".

### Bloomberg:

Fed Chair Powell to face backlash?

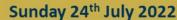
Chair Jerome Powell has mostly escaped political criticism for inflation, but that may be changing.

Scorching price pressures are expected to push the Fed to raise interest rates 75 basis points on Wednesday for the second straight month, and after admitting they got inflation wrong last year and were slow to react, subsequent political fall out may be hard to avoid.

"What's worse than high inflation and low unemployment?" asked Senator Warren last month. "It's high inflation and a recession with millions of people out of work."

"I hope you'll reconsider that," she added, "before you drive this economy off a cliff."





Time Zone Key: BST -5

**BST** 

BST+1

**BST +8** 

BST +9

BST

= NY Time

= Tokyo

= Sydney

= London Time

= Frankfurt Time

= British Summer Time



## Step 3: Looking forward to the week ahead

Important events are coloured in bold red, all times are British Summer Time (BST)

Please use the key opposite to adjust to your appropriate time zone

Individual Share Update (Some of the key earnings next week in the chart below):

The USA 500 closed the week below the psychological level's of 4000. Growing concerns on ad spending triggered a round of selloff's, most notably Alphabet Inc and Meta who both report next week.

(see page 3 for technical updates for US Tech 100 and USA 500).

The Germany 40 gained some support from the reopening of the Nord Stream pipeline. However analysts are reducing expectations for European stocks over fears of recession looming. After last weeks aggressive rate hike by the ECB of 50bps to fight inflation, the danger is that any further aggressive hikes could impact the EU's already fragile economy. Earning reports from European exporters next week are expected to show just how much pain has been inflicted by energy shortages and high inflation.

Monday 25 <sup>th</sup> July	Tuesday 26 <sup>th</sup> July	Wednesday 27 <sup>th</sup> July	Thursday 28 <sup>st</sup> July	Friday 29 <sup>th</sup> July
	Coca-Cola General Motors McDonalds UBS Group Airbus	Boeing Deutche Bank Ford Hess Spotify	Hertz Mastercard Pfizer Shell Plc Mercedes	AON Exxon Proctor & Gamble
Before Market Opens:	Before Market Opens:  After Market Closes:	Before Market Opens:	Before Market Opens:	Before Market Opens: Astrazeneca SONY
After Market Closes: NXP-Semi conductors	Alphabet(Google) VISA Xerox	After Market Closes:  META  Qualcom	After Market Closes: Amazon Apple Intel Roku Inc	After Market Closes:



## **Central Bank Meetings and Key Central Bank Speakers:**

Another important week ahead, with an increased likelihood of volatility from the US Federal Reserve decision on Wednesday, and headline risks.

Monday 25 <sup>th</sup> July ຸ	Tuesday 26 <sup>th</sup> July	Wednesday 27 <sup>th</sup> July	Thursday 28 <sup>th</sup> July	Friday 29 <sup>th</sup> July
	*0050 BST JPY* BoJ Monetary Policy Meeting Minutes	*1900 BST US* Fed Interest Rate Decision		
		*1930 BST US* FOMC Press Conference		







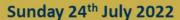
**Tuesday: BOJ Meeting minutes.** Although generally a non event, any mention of JPY current weakness could have an impact on the currency.



**Wednesday: Fed Interest Rate decision.** The Fed is expected to raise rates by 75 bps and the market has this priced in. The Fed's upper range policy target is 3.5 % by year end 2022 (highest level since 2008). Traders are leaning towards a 50 bps hike in September rather than a 75 bps move, following the weak US PMI data release last Friday







## **Key Economic Data Next Week:**

A few key data points to focus on for traders this week.

**Monday: EUR,** German IFO a survey of German business expectations and confidence, always important data, and following Friday's PMI number this could also be more weak data.

**Tuesday: US New Home Sales,** markets will be watching closely to this, as there are some signs of cracks in the data and may see demand stall, which would be negative for risk.

**Wednesday: AUD CPI. ISM Services.** Vital data for the RBA may well impact the AUD and RBA thinking on further rate hikes. **USD Durable Goods.** Often very volatile, but does give good insight to consumer spending, which may have shifted more to services.

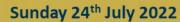
**Thursday: AUD Retail Sales.** Like CPI will be closely monitored by the RBA ,and could impact the AUD hard if liquidity is low. **EUR-German HICP.** A form of CPI inflation therefore highly sensitive data for markets and the ECB. **US GDP.** Although somewhat backward looking markets often react.

Friday: EUR GDP preliminary. Markets often sensitive to this data and the ECB will be keeping a close eye.

Monday 25 <sup>th</sup> July	Tuesday 26 <sup>th</sup> July	Wednesday 27 <sup>th</sup> July	Thursday 28 <sup>th</sup> July	Friday 29 <sup>th</sup> July
0900 BST EUR German IFO	1500 BST USD Consumer Confidence	*0230 BST AUD* CPI	0230 BST AUD Retail Sales	0030 BST JPY CPI
	1500 BST USD New Home Sales	0900 BST CHF Zew Survey	1000 BST EUR Consumer Confidence	1000 BST EUR GDP-Preliminary
		1330 BST USD Durable Goods	1300 BST EUR German HICP-	*1330 BST USD* PCE & ECI
			Preliminary  1330 BST USD	1330 BST USD Personal Income & Spending
			CDD Darkinston	
			GDP-Preliminary  2300 BST NZD  Consumer  Confidence	1500 BTS USD Michigan Consume Confidence
			2300 BST NZD Consumer	Michigan (







**Friday: US Personal Income and PCE**. Vital data for the Fed , and preferred gauge for inflation. Could move bonds and other markets if off from consensus. **US Michigan Consumer Confidence.** Packed full of useful data, inflation expectations and consumer sentiment all in there, and just as important as the headline. Pay close attention!

### **Commodity Focus: Oil and Wheat**

Oil is volatile and hard to call with tightness still seen in oil markets and capacity issues at refineries keeping fuel costs high. Oil fluctuated, struggling to find direction as markets weighed supply disruptions from a major pipeline to slowed economic growth in Europe. Crude fell on soft Euro-zone economic activity, stoking fears that a recession might be on the horizon. (See below for the Oil Technical Update).

Wheat had some interesting developments on Friday. Russia and Ukraine reached a deal aimed at releasing millions of tons of grain from Ukraine's Black Sea ports that, if implemented, would mark a major step toward shoring up global food supplies. The deal could help revive agricultural trade from one of the world's biggest wheat, corn and vegetable-oil exporters. If realised, that would help ease strained global grain supplies and take some pressure off food prices that surged to records levels in recent months. (See below for Wheat Technical Update).







### Below are key levels in Stocks and G10 FX the Corellian mentors are focused on.

Support	Resistance	Support	Resistance
USA 500: 1 <sup>st</sup> – 3922, Wednesday's session low 2 <sup>st</sup> – 3865, Bollinger mid-average 3 <sup>st</sup> – 3821, Mid-point Jun/Jul upside	1 <sup>st</sup> – <b>4020</b> , 38% Mar/Jun sell-off 2 <sup>nd</sup> – <b>4136</b> , Mid-point same move 3 <sup>rd</sup> – <b>4202</b> , May 30 <sup>th</sup> session high	EURUSD: 1 <sup>st</sup> – 1.0123, Half latest recovery move 2 <sup>sd</sup> – 0.9952, July monthly low trade 3 <sup>sd</sup> – 0.9882, November 2002 extreme	1 <sup>st</sup> = 1.0275, 38% retrace May/Jul sell-off 2 <sup>sd</sup> = 1.0370, Mid-point same move 3 <sup>sd</sup> = 1.0469, Higher 62% retracement
US Tech 100: 1 <sup>st</sup> – 12235, Wednesday's session low 2 <sup>sd</sup> – 11950, Bollinger mid-average 3 <sup>sd</sup> – 11670, 62% retrace Jun/Jul upside	1 <sup>st</sup> – <b>12687</b> , 38% retrace Mar/Jun sell-off 2 <sup>nd</sup> – <b>12944</b> , June failure high trade 3 <sup>rd</sup> – <b>13177</b> , Mid-point same decline	GBPUSD: 1st – 1.1889, Thursday's session extreme 2st – 1.1760, July correction low 3st – 1.1408, March 2020 spike low	1 <sup>st</sup> = <b>1.2104</b> , 38% retrace May/Jul sell-off 2 <sup>sd</sup> = <b>1.2213</b> , Mid-point same move 3 <sup>sd</sup> = <b>1.2321</b> , Higher 62% retracement
USA 30 Wallstreet: 1st – 31504, Thursday's session low 2nd – 31202, Bollinger mid-average 3rd – 30107, July 14 <sup>th</sup> downside extreme	1 <sup>st</sup> = 32539, Mid-point Apr/Jun sell-off 2 <sup>nd</sup> = 33214, Higher 62% retracement 3 <sup>rd</sup> = 33430, May 30 <sup>th</sup> session high	USDJPY:  1 <sup>st</sup> – 135.33, July 8 <sup>th</sup> session low  2 <sup>st</sup> – 134.40, 38% retrace May/Jul upside  3 <sup>st</sup> – 132.90, Mid-point same move	1 <sup>st</sup> – <b>137.64</b> , Half latest sell-off 2 <sup>st</sup> – <b>139.39</b> , July recovery high 3 <sup>st</sup> – <b>139.83</b> , September 1998 extreme
Germany 40: 1st – 13085, Thursday's correction low 2nd – 12914, Bollinger mid-average 3rd – 12418, July 15 <sup>th</sup> session low	1st – 13436, Last weeks recovery high 2nd – 13550, Mid-point Jun/Jul decline 3rd – 13822, Higher 62% retracement	AUDUSD: 1 <sup>st</sup> – 0.6859, Thursday's session low trade 2 <sup>sd</sup> – 0.6826, Bollinger mid-average 3 <sup>rd</sup> – 0.6681, July monthly low trade	1 <sup>st</sup> – <b>0.6985</b> , Mid-point Jun/Jul downside 2 <sup>sd</sup> – <b>0.7056</b> , Higher 62% retracement 3 <sup>sd</sup> – <b>0.7069</b> , June 15 <sup>sh</sup> bounce failure
UK 100: 1st – 7158, Bollinger mid-average 2nd – 7033, Bollinger lower band 3rd – 6955, July 15 <sup>th</sup> rally point	1st – 7299, Last weeks high trade 2nd – 7364, 62% retrace June sell-off 3rd – 7447, June 11 <sup>th</sup> bounce failure level	USDCAD: 1 <sup>st</sup> – 1.2818, June 28 <sup>th</sup> session extreme 2 <sup>sd</sup> – 1.2787, 62% retrace Jun/Jul upside 3 <sup>sd</sup> – 1.2680, June 10 <sup>th</sup> session extreme	1 <sup>st</sup> = 1.2954, Bollinger mid-average 2 <sup>sd</sup> = 1.2978, 38% retrace July sell-off 3 <sup>sd</sup> = 1.3026, Mid-point same move

### **Disclaimer:**

Corellian Global Investments (Corellian or The Firm) is an appointed representative of Laven Advisors LLP, which is authorised and regulated by the Financial Conduct Authority. Information contained in this document is intended for the use of the addressee only and is confidential. Any dissemination, distribution, copying or use of this document without prior permission of the addressee is strictly prohibited.

All opinions and judgements expressed in this presentation/document and all projections, forecasts and statements concerning future events or possible results achieved by Corellian are personal opinions, judgements, projections, forecasts and statements of Corellian and result from the interpretation by Corellian of the information that was in its possession at the date of preparation of this introductory presentation.

Prior performance is not indicative of future results, and there can be no guarantee with respect to whether the financial objectives of the investments by Corellian may be achieved in the future. As a result, investors must form their own independent view as to such opinions, judgements, projections, forecasts or statements.

The information herein is based on factual information obtained from sources believed to be reliable, but Corellian does not represent or warrant that it is accurate and complete or that the services herein are appropriate for any person. This presentation is for informational purposes only and is not, and may not be relied on in any manner as legal, tax, investment, accounting or other advice or as an offer to sell or a solicitation of an offer of any security or service.

Certain information contained herein constitutes "forward-looking statements," which can be identified by the use of terms such as "may", "will", "should", "expect", "anticipate", "project", "estimate", "intend", "continue," "target" or "believe" (or the negatives thereof) or other variations thereon or comparable terminology. Due to various risks and uncertainties, actual events or results or actual performance of the services offered herein may differ materially from those reflected or contemplated in such forward-looking statements.

As a result, the recipient should not rely on such forward-looking statements in making its decisions to pursue the services or products offered herein. No representation or warranty is made as to future performance or such forward-looking statements. All opinions and judgements expressed in this presentation and all projections, forecasts and statements concerning future events or possible results achieved by Corellian are personal opinions, judgements, projections, forecasts and statements of Corellian and result from the interpretation by Corellian of the information that was in its possession at the date of preparation of this introductory presentation.